# InVue® Electronic Flowmeter, NT4400

## Provides simultaneous flow and pressure outputs

Whether it's automation, process control or safety concerns that require flow and pressure measurement, the instrumentation must be clean, accurate and reliable. To meet the needs of the semiconductor industry, Entegris combines the latest electronic sensing technology and high purity materials to create leadingedge products that allow for greater control of process variables.

- · No moving parts to generate particles
- Nonmetallic sensing technology for reliable measurement
- Integral pressure transducer for additional process information
- Flow-through design to minimize dead volume
- 1% full scale accuracy for critical measurements
- Easy installation in any orientation

#### Constructed for Compatibility

The InVue® NT4400 Electronic Flowmeter is designed for use in ultra high-purity applications in the semiconductor industry and is compatible with highly corrosive processes. The flow-through design minimizes dead volume, reducing the possibility of process contamination. This instrument features PTFE and other high purity fluoropolymers for all wetted parts.

#### Sensing Technology

Using a nonmetallic pressure sensing technology, the instrument utilizes differential pressure to provide an accurate and reliable flow and pressure measurement. Flow and pressure measurements are not affected by bubbles or trapped vapor. All products are factory calibrated and 100% verified, require no field calibration and are simple to install. Standard electronic outputs enable easy integration with PLCs, control systems and electronic displays.



#### **APPLICATIONS**

Measuring flow and line pressure allows the user to obtain valuable and critical diagnostic information which is used for monitoring or controlling process applications, such as:

- Chemical, DI water and slurry dispense
- Precision blending and metering
- Totalized flow for custody transfer
- System diagnostics



#### **DIFFERENTIAL PRESSURE MEASUREMENT**

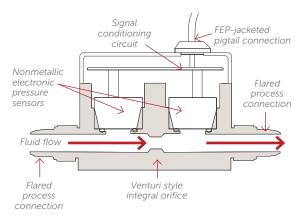
Entegris' patented technology for differential pressure flow measurement incorporates two pressure sensors. The pressure sensors are separated by a venturi style orifice in the process flow path. The orifice in the flow stream creates a differential pressure proportional to fluid flow rate. If there is no flow, the differential pressure is zero. As the flow rate increases, the differential pressure increases.

Flow  $\propto \sqrt{\text{Inlet pressure-outlet pressure}}$ 

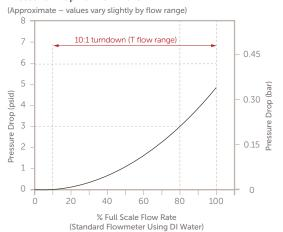
The flowmeter electronics provide a linear flow signal (4-20 mA output signal) corresponding to the calibrated flow rate. The flowmeter also provides a pressure signal (4-20 mA output signal) corresponding to the pressure measured at the outlet sensor of the flowmeter.

### Advantages of Differential Pressure Technology

- Ability to measure in many types of fluids
- Proven technology in many industries, including chemical, petroleum and natural gas
- Capable of measuring flow in the presence of trapped vapor and bubbles
- Provides repeatable measurements and reliable performance
- Reduces cost of ownership with easy installation and low maintenance



#### Pressure Drop vs. Flow Rate



#### **SPECIFICATIONS**

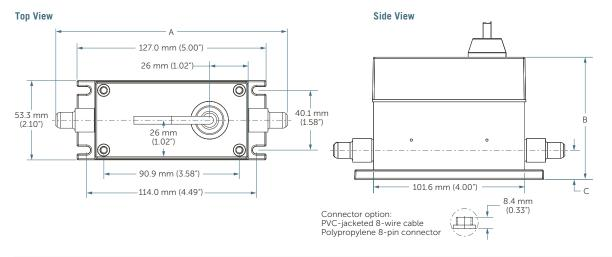
Materials	Wetted parts	Body	PTFE					
		Sensor interface	PFA or CTFE					
		Primary seal	Perfrez <sup>®</sup>					
	Nonwetted parts	yethylene, PVDF and PVC or FEP-jacketed cable erials listed above)						
Process temperature	10° – 65°C (50° – 149	°F) Consult factory fo	r higher temperatures					
Electrical input	24 VDC (12 – 28 VDC	4 VDC (12 – 28 VDC input voltage)						
Electrical output	Two 4 – 20 mA electrically isolated outputs, one for flow and one for outlet pressure							
Pressure drop	21 kPa (3 psid) at 80% flow, 10:1 turndown							
Flow measurement accuracy	20 – 100% of range: ±1.0% FS							
	10 – 20% of range: ±2.5% FS							
	Accuracy stated as % of full scale using DI water at 23°C (70°F) and includes the combined effects of linearity hysteresis and repeatability							
Repeatability	20 – 100% of range:							
	±0.5% FS							
	10 – 20% of range:							
	±1.0% FS							
Pressure measurement range	0 – 414 kPa (0 – 60 p	sig)						
Minimum operating pressure (at the outlet)	7 kPa (1 psig)							
Maximum operating pressure	414 kPa (60 psig)							
Over-pressure limit	690 kPa (100 psig)							
Pressure measurement accuracy	±1% of full scale (incl	ludes combined effec	ts of linearity, hysteresis and repeatability)					
Electrical enclosure	IP54							
Approvals	CE Wus	onforms to ANSI®/ISA Class I, Division 2, Gr	© Standard 12.12.01, UL Standard 61010-1 oups A, B, C, D, T6					

Specifications are subject to change without notice. Please consult the factory for the most current information.

#### **DIMENSIONS**

ווווע

#### Flaretek® Connection



	DIMENSIONS						
Inlet/outlet port connections	А	В	C				
1/4" Flaretek tube fitting	151.9 mm (5.98")	86.4 mm (3.40")	19.6 mm (0.77")				
3%" Flaretek tube fitting	155.4 mm (6.12")	87.9 mm (3.46")	19.6 mm (0.77")				
½" Flaretek tube fitting	159.5 mm (6.28")	91.7 mm (3.61")	21.6 mm (0.85")				
<sup>3</sup> / <sub>4</sub> " Flaretek tube fitting	165.6 mm (6.52")	99.1 mm (3.90")	25.7 mm (1.01")				
1" Flaretek tube fitting	177.8 mm (7.00")	106.9 mm (4.21")	30.5 mm (1.20")				

#### **FLOW RANGE**

The InVue Electronic Flowmeter is available in the following fitting sizes and flow range combinations.

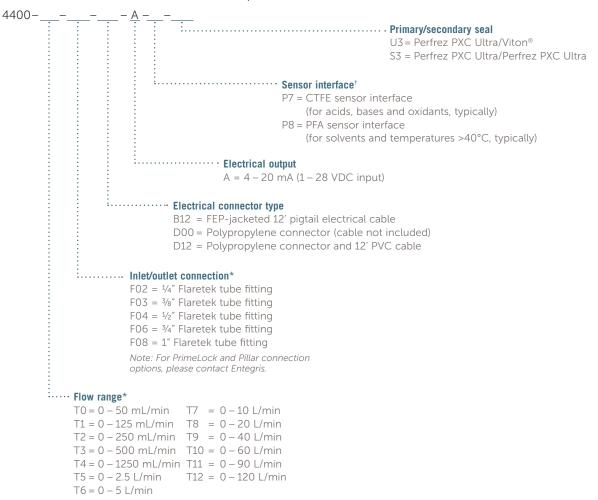
	FLOW RANGE												
Fitting size (Flaretek connection)	TO 0-50 mL/min	T1 0-125 mL/min	T2 0-250 mL/min	T3 0-500 mL/min	T4 0-1250 mL/min	T5 0-2.5 L/min	T6 0-5 L/min	T7 0-10 L/min	T8 0-20 L/min	T9 0-40 L/min	T10 0-60 L/min	T11 0-90 L/min	T12 0-120 L/min
1/4"	Yes	Yes	Yes	Yes	Yes	-	-	-	-	-	-	-	_
3/8"	Yes	Yes	Yes	Yes	Yes	Yes	Yes	_	_	_	_	_	_
1/2"	_	Yes	Yes	Yes	Yes	Yes	Yes	Yes	Yes	_	_	_	_
3/4"	_	_	_	_	_	_	_	Yes	Yes	Yes	Yes	_	_
1"	-	-	-	-	-	-	-	Yes	Yes	Yes	Yes	Yes	Yes

For PrimeLock and Pillar connection options, please contact Entegris.

Please consult the factory for custom fitting size and flow range combinations.

#### ORDERING INFORMATION

#### InVue Electronic Flowmeter, Model NT4400: part number



Selection is dependent on application and chemical media. Please contact Entegris for best selection.

Product specified with a flared connection is packaged with two PVDF nuts.

For alternative nut material or custom configurations and specifications, please contact the factory.

#### FOR MORE INFORMATION

Please call your Regional Customer Service Center today to learn what Entegris can do for you. Visit <u>entegris.com</u> and select the <u>Contact Us</u> link to find the customer service center nearest you.

#### TERMS AND CONDITIONS OF SALE

All purchases are subject to Entegris' Terms and Conditions of Sale. To view and print this information, visit <a href="mailto:entegris.com">entegris.com</a> and select the <a href="mailto:Terms & Conditions">Terms & Conditions</a> link in the footer.



Corporate Headquarters 129 Concord Road Billerica, MA 01821 Customer Service
Tel +1 952 556 4181

Fax +1 952 556 8022 Toll Free 800 394 4083

Entegris®, the Entegris Rings Design®, and other product names are trademarks of Entegris, Inc. as listed on <a href="mailto:entegris.com/trademarks">entegris.com/trademarks</a>. All third-party product names, logos, and company names are trademarks or registered trademarks of their respective owners. Use of them does not imply any affiliation, sponsorship, or endorsement by the trademark owner.

@2004-2023 Entegris, Inc.  $\,|\,\,$  All rights reserved.  $\,|\,\,$  Printed in the USA  $\,|\,\,$  3962-1592ENT-0523

<sup>\*</sup>Please refer to the Flow Range section on the previous page for fitting size and flow range combinations available.