

Check Valves Range



## Conex Bänninger Check Valves

Compact, simple and cost effective, the Conex Bänninger Check Valve works automatically to keep water flowing in one direction and prevents any reverse flow in a system. The force of flow, in the correct direction, opens the valves whilst backflow forces the valve closed.

The Conex Bänninger range includes:

- Double Check Valves
- · Horizontal Lift Check Valves
- Spring Check Non-Return Valves
- Foot Valves
- Swing Check Valves (brass and bronze versions)

### **Double Check Valves**

The Conex Bänninger Double Check Valve consists of two check valve assemblies in series. This employs two operating principles: Firstly, one check valve will still act, even if the other is jammed wide open. Secondly, the closure of one valve reduces the pressure differential across the other, allowing a more reliable seal and avoiding even minor leakage. Double Check Valves are designed specifically to prevent contamination in drinking water systems. These valves are designed in accordance with EN 13959: 2004 Family E, type D.

## **Horizontal Lift Check Valves**

Conex Bänninger Horizontal Lift Check Valves are suitable for installation in horizontal or vertical pipelines with upward flow. Flow to lift check valves must always enter below the seat. Lift check valves are particularly suitable for high-pressure service where velocity of flow is high or in conditions where pulsating action in the line may cause excessive wear in swing check type valves. This type of check valve is commonly used in piping systems, in which globe valves are used as flow control valves.

## **Spring Check Non-Return Valves**

Spring Check Non-Return Valves are simple, low cost but effective products providing back flow protection. As these products are fitted with a resilient seat they are suitable for use in systems for air, gas or low pressure applications where bubble tight closure is necessary.

### **Foot Valves**

Foot Valve assemblies comprise a spring check non-return valve fitted with a strainer screen on the inlet side. These products are most often used in connection with drawing fluid from a well, tank or reservoir. The screen prevents soil, dirt and debris getting in the system, thus protecting the valves further along the pipe.

### **Swing Check Valves**

Swing Check Valves are used for water and other liquids. Swing Check Valves can be installed in horizontal or vertical upward flow pipe systems. For low pressure applications and for air or gas systems where bubble tight closure is necessary, the valve should be fitted with a rubber faced seal. The current range does not include this facility but such a feature can be made available to special order.

## **Applications and uses**

Conex Bänninger Check Valve range is available for use with water, oil and air up to 5 bar. The Double Check Valve is specifically designed for use with drinking water and should be used in domestic applications to protect drinking water supply systems from contamination.

Conex Bänninger Check Valves are approved for drinking water applications where stated and are suitable for low temperature hot water and chilled systems.



### Valve materials

Valves made from yellow brass are suitable for general purpose applications. They are not recommended for chilled water systems because of a risk of stress corrosion cracking, or waters which may result in dezincification.

Valves made from DZR brass are suitable for applications where they may be subjected to waters which are very hard and contain high salt levels. Waters which contain high levels of some chlorides, sulphides or carbon dioxide, may also cause dezincification.

Valves made from bronze are suitable for a broad range of application areas as they are classed as immune to dezincification, stress corrosion cracking and are highly corrosion resistant.

## **Quality assurance**

Conex Universal is an ISO 9001 Quality Assured company and is registered with the BSI.

## 5-year warranty

When professionally fitted and in accordance with the installation instructions, Conex Banninger valves are guaranteed against manufacturing defects for five years from first purchase date.

Any alleged defects must be reported to Conex Universal Ltd within one month of the first occurrence, clearly setting out the nature of the claim. The warranty is limited to the repair and replacement of defective fittings at the discretion of Conex Universal Ltd and the company reserves the right to inspect and test the alleged defects. This warranty provided by Conex Universal Ltd does not affect your statutory rights. For more information visit www.conexbanninger.com.

### **General information**

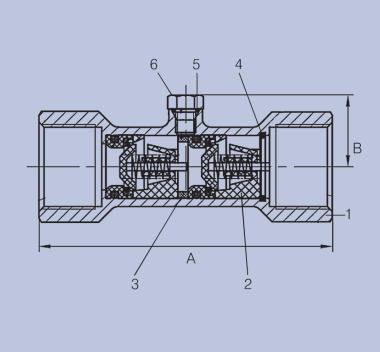
Performance data, including pressure-temperature ratings has been developed from published standards, supplier material specifications, design calculations and in-house testing. It covers typical applications for the Conex Bänninger valve product range and is provided as a general guideline.

For specific applications, users are advised to contact Conex Universal Ltd for technical advice, or to complete their own evaluation to prove technical suitability of the products. Failure to follow this may result in damage and personal injury for which Conex Universal Ltd cannot be held liable.

## Contents

340 Double Check valve - PNT6 - (DZR)	. T
360 Horizontal Lift Check Valve - PN32 - (Bronze)	3
451 Spring Check Non Return Valve - PN10/12 - (Brass)	5
	_
461 Foot Valve - PN10/PN12 - (Brass)	. /
470 Swing Check Valve - PN25 - (Brass)	q
470 OWING ONCOR VAIVE TIVES (DIASS)	. 0
470 Swing Check Valve - PN25 - (Bronze)	11







Valve range 1340 Double Check Valve - PN16 - (DZR)

Component	Material	Specification
Body	DZR Brass	EN 12165 CW602N
Check Spool	Acetal	Acetal
Retaining Ring	Nylon	Nylon 66
Clip	Stainless steel	ISO.15510
O-ring	EPDM	EN 2430:1995
Inspection Port	DZR Brass	EN 12164 CW602N
	Body Check Spool Retaining Ring Clip O-ring	Body DZR Brass Check Spool Acetal Retaining Ring Nylon Clip Stainless steel O-ring EPDM



- Designed in accordance with EN 13959, family E, type D.
- WRAS approved for drinking water applications.
- End connections, ISO 228 parallel threads, female ends.
- PN16 from -10° to +85°C.
- Suitable for low temperature hot water and chilled systems.
- Prevents backflow.
- Drain screw / inspection port.

Double Check Valve - 1340												
Order Code ISO 228	Size	DN	Α	В	KV Value	Weight (Kg)						
134050FF0160404	1/2"	15	70	17	2.7	0.10						
134050FF0160606	3/4"	20	85	20	4.8	0.17						
134050FF0160808	1"	25	100	23	10	0.27						
134050FF0161010	1 1/4"	32	120	26	19.6	0.40						
134050FF0161212	1 1/2"	40	138	30	35.5	0.58						
134050FF0161616*	2"	50	183	36	-	1.30						

<sup>\*</sup> Valve available to special order.

Valve s	Valve suitability													
Product	Steam	Water	Drinking Water	Oil	Air (Oil Free)	Gas (Inert)	Gas (Combustible)	Gas (Corrosive)	Gas (Oxygen)					
			vvalei		(Oli i iee)	(IIIGIL)	(Combustible)	(COITOSIVE)	(Oxygen)					
1340	Х	<b>✓</b>	<b>✓</b>	Х	х	Х	X	Х	X					

Max. working parame	eters		
1340	Temperature °C	Pressure bar	Pressure psi
Water	-10 to +85	16	230

## **Specification clauses:**

Designed in accordance with EN 13959.

WRAS approved for drinking water applications.

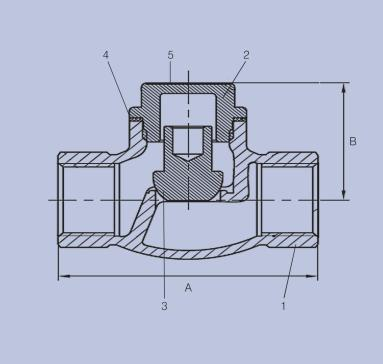
Suitable for low temperature hot water and chilled systems.

Prevents backflow.

End connections, ISO 228 parallel threads, female ends.

Inspection port.





Valve range 1360 Horizontal Lift Check Valve - PN32 - (Bronze)

Component	Material	Specification
Body	Bronze	EN 1982 CC491K
Cap	Bronze	EN 1982 CC491K
Disc	Bronze	EN 1982 CC491K
Gasket Seal	PTFE	PTFE
ID Disc	Aluminium	EN 1706 LM6
	Body Cap Disc Gasket Seal	Body Bronze Cap Bronze Disc Bronze Gasket Seal PTFE



- Designed in accordance with EN 5154.
- Suitable for water, oil and oil free air applications.
- Suitable for low temperature hot water and chilled systems.
- WRAS approved for drinking water applications.
- Metal to metal seat.
- Seating disc guided inside cap.
- End connections, female taper threads to EN 10226-2 (ISO 7-1).

Horizontal Lift Check Valve - 1360												
Order Code EN 10226-2 (ISO 7-1) thread	Size	DN	Α	В	KV Value	Weight (Kg)						
136020RR0320404	1/2"	15	60	34	-	0.28						
136020RR0320606	3/4"	20	75	42	-	0.44						
136020RR0320808	1"	25	85	46	12.3	0.60						
136020RR0321010	1 1/4"	32	100	51	-	1.14						
136020RR0321212	1 1/2"	40	110	54	-	1.46						
136020RR0321616	2"	50	120	72	-	2.57						

Valve suitability													
Product	Steam	Water	Drinking Water	Oil	Air (Oil Free)	Gas (Inert)	Gas (Combustible)	Gas (Corrosive)	Gas (Oxygen)				
1360	Х	~	<b>V</b>	V	V	X	X	X	X				

This valve is not suitable for gas applications.

Max. working parame	eters		
1360	Temperature °C	Pressure Bar	Pressure psi
Water	-10 to +100	32	460

## **Specification clauses:**

Valves are designed in accordance with EN 5154.

WRAS approved for drinking water applications.

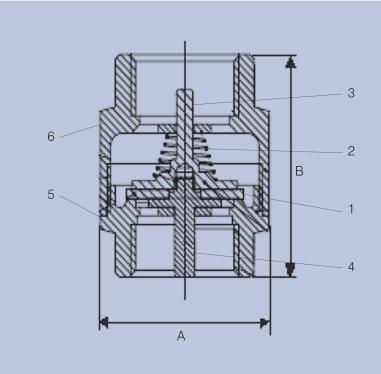
Suitable for low temperature hot water and chilled systems.

Disc is spherical shaped, guided in the cap.

Body seat is integral.

End connections, female taper threads to EN 10226-2 (ISO 7-1).





Valve range 1451 Spring Check Non Return Valve - PN10/12 - (Brass)

1451 - 1/2" - 2	2"		
No	Component	Material	Specification
1	Seat	EPDM	EN 2430:1995
2	Spring	Stainless Steel	ISO.15510
3	Spindle core (Upstream)	Brass	EN 12165 CW617N-DW
4	Spindle core (Downstream)	Brass	EN 12165 CW617N-DW
5	Bonnet	Brass	EN 12165 CW617N-DW
6	Body	Brass	EN 12165 CW617N-DW



- WRAS approved for drinking water applications.
- Brass core for improved strength and performance.
- PN12 up to 1", PN10 above 1".
- End connections, female parallel threads to ISO 228 female ends.
- Suitable for low temperature hot water systems.

Spring Check Non Re	turn Valv	/e - 14	51			
Order Code ISO 228 thread	Size	DN	Α	В	KV Value	Weight (Kg)
145110FF0120404	1/2"	15	48	33	2.4	0.14
145110FF0120606	3/4"	20	51	42	3.3	0.24
145110FF0120808	1"	25	59	47	-	0.27
145110FF0101010	1 1/4"	32	72	59	17.2	0.52
145110FF0101212	1 1/2"	40	83	67	36.5	0.74
145110FF0101616	2"	50	92	83	52.7	1.06

Valve suitability												
Product	Steam	Water	Drinking Water	Oil	Air* (Oil Free)	Gas (Inert)	Gas (Combustible)	Gas (Corrosive)	Gas (Oxygen)			
1451	Х	V	V	~	V	Х	Х	Х	Х			

<sup>\*</sup>Limited to 5 bar max.

This valve is not suitable for gas applications.

Max. working	Max. working parameters									
1451	Size	Temperature °C	Pressure bar	Pressure psi	Min. operating pressure bar					
Water	1/2" – 1"	-10 to +100	12	174	-0.002 to +0.04					
Water	1 1/4" - 2"	-10 to +100	10	145	-0.002 to +0.04					

Not suitable for temperatures above +100°C.

## **Specification clauses:**

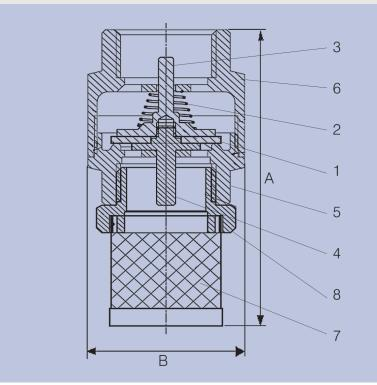
WRAS approved for drinking water applications.

Suitable for low temperature hot water systems.

End connections, female parallel threads to ISO 228 female ends.

Brass core for improved strength and performance.







Valve range 1461 Foot Valve - PN10/PN12 - (Brass)

61 - 1/2" -	2"		
No	Component	Material	Specification
1	Seat	EPDM	EN 2430:1995
2	Spring	Stainless Steel	ISO.15510
3	Spindle Core (Upstream)	Brass	EN 12165 CW617N-DW
4	Spindle Core (Downstream)	Brass	EN 12165 CW617N-DW
5	Bonnet	Brass	EN 12165 CW617N-DW
6	Body	Brass	EN 12165 CW617N-DW
7	Strainer	Stainless Steel	ISO.15510
8	Strainer Adaptor	Acetal	Acetal



- Designed in accordance with WRAS requirements.
- Stainless steel mesh strainer.
- Brass core for improved strength and performance.
- PN12 up to 1", PN10 above 1".
- End connections, parallel threads to ISO 228 female ends.
- Suitable for low temperature hot water systems.

Foot Valve - 1461						
Order Code ISO 228 thread	Size	DN	Α	В	KV Value	Weight (Kg)
146110FF0120404	1/2"	15	65	33	2.4	0.14
146110FF0120606	3/4"	20	86	42	3.3	0.24
146110FF0120808	1"	25	103	47	-	0.27
146110FF0101010	1 1/4"	32	119	59	17.2	0.52
146110FF0101212	1 1/2"	40	141	67	36.5	0.74
146110FF0101616	2"	50	159	83	52.7	1.06

Valve s	suitability								
Product	Steam	Water	Drinking Water	Oil	Air* (Oil Free)	Gas (Inert)	Gas (Combustible)	Gas (Corrosive)	Gas (Oxygen)
1461	Х	<b>V</b>	Х	~	V	Х	Х	Х	Х

<sup>\*</sup> Limited to 5 bar max.

Max. working	Max. working parameters									
1461	Size	Temperature °C	Pressure bar	Pressure psi	Min. operating pressure bar					
Water	1/2" - 1"	-10 to +100	12	174	-0.002 to +0.04					
Water	1 1/4" - 2"	-10 to +100	10	145	-0.002 to +0.04					

Not suitable for temperatures above +100°C.

## **Specification clauses:**

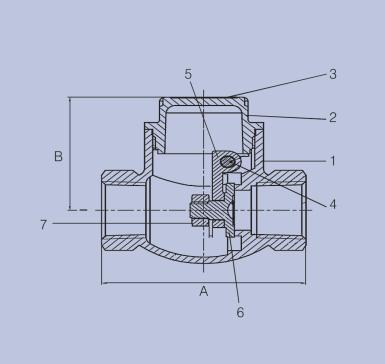
Suitable for low temperature hot water systems.

End connections, parallel threads to ISO 228 female ends.

Brass core for improved strength and performance.

Stainless steel mesh strainer.





Valve range 1470 Swing Check Valve - PN25 - (Brass)

170 - 1/2" - 2"			
No	Component	Material	Specification
1	Body	Brass	EN 12165 CW617N
2	Cap	Brass	EN 12165 CW617N
3	Identity Disc	Aluminium	EN 1706 LM6
4	Swing Pin	Stainless steel	ISO.15510
5	Swing Arm	Brass	EN 12165 CW617N
6	Seat	Brass	EN 12165 CW617N
7	Retaining Nut	Brass	EN 12165 CW617N



- WRAS approved for drinking water systems.
- Suitable for water and other liquids.
- Metal to metal seat.
- Horizontal swing check design.
- Choice of alternative disc material to special order.
- End connections, female taper threads to EN 10226-2 (ISO 7-1).
- Suitable for low temperature hot water systems.

Swing Check Valve -	1470					
Order Code EN 10226-2 (ISO 7-1) thread	Size	DN	Α	В	KV Value	Weight (Kg)
147010RR0250404	1/2"	15	60	42	5.8	0.26
147010RR0250606	3/4"	20	70	48	7.1	0.37
147010RR0250808	1"	25	80	54	23	0.64
147010RR0251010	1 1/4"	32	90	60	-	0.92
147010RR0251212	1 1/2"	40	100	70	82	1.26
147010RR0251616	2"	50	110	80	93	1.95

Valve s	suitability								
Product	Steam	Water	Drinking	Oil	Air	Gas	Gas	Gas	Gas
			Water		(Oil Free)	(Inert)	(Combustible)	(Corrosive)	(Oxygen)
1470	х	~	~	~	<b>~</b>	Х	X	X	X

This valve is not suitable for gas applications.

Max. working parameters			
1470	Temperature °C	Pressure bar	Pressure psi
Water	-10 to +100	25	360

## **Specification clauses:**

Brass body.

Metal disc, screwed in cap.

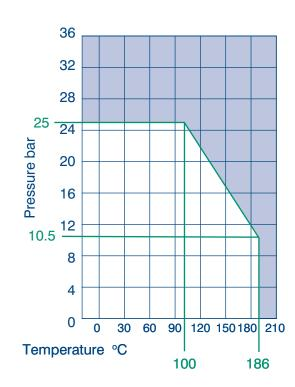
Operation is automatic using a swing type check.

Valves are manufactured in accordance with EN 5154:1991 PN25 for Series B ratings.

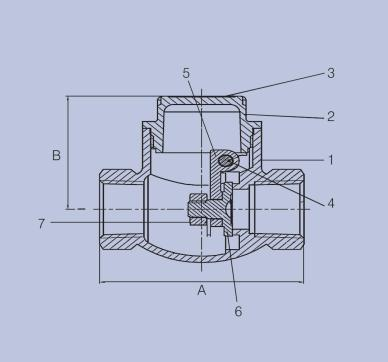
End connections, female taper threads to EN 10226-2 (ISO 7-1).

WRAS approved for drinking water systems.

Suitable for low temperature hot water systems.









Valve range 1470 Swing Check Valve - PN25 - (Bronze)

1470 - 1/2" - 2"			
No	Component	Material	Specification
1	Body	Bronze	EN 1982 CC491K
2	Сар	Bronze	EN 1982 CC491K
3	Identity Disc	Aluminium	EN 1706 LM6
4	Swing Pin	Stainless steel	ISO.15510
5	Swing Arm	Bronze	EN 1982 CC491K
6	Seat	Bronze	EN 1982 CC491K
7	Retaining Nut	Bronze	EN 1982 CC491K



- WRAS approved for drinking water systems.
- · Horizontal swing check design.
- Metal to metal seat.
- Choice of alternative disc material to special order.
- End connections, female taper threads to EN 10226-2 (ISO 7-1).
- Suitable for water and other liquids.
- Suitable for low temperature hot water and chilled systems.

Swing Check Valve -	Swing Check Valve - 1470										
Order Code EN 10226-2 (ISO 7-1) thread	Size	DN	Α	В	KV Value	Weight (Kg)					
147020RR0250404	1/2"	15	60	42	5.8	0.36					
147020RR0250606	3/4"	20	70	48	7.1	0.44					
147020RR0250808	1"	25	80	54	23	0.69					
147020RR0251010	1 1/4"	32	90	60	-	0.97					
147020RR0251212	1 1/2"	40	100	70	82	1.38					
147020RR0251616	2"	50	110	80	93	2.01					

Valve s	suitability								
Product	Steam	Water	Drinking	Oil	Air	Gas	Gas	Gas	Gas
			Water		(Oil Free)	(Inert)	(Combustible)	(Corrosive)	(Oxygen)
1470	Х	<b>✓</b>	<b>✓</b>	~	V	Х	X	X	X

This valve is not suitable for gas applications.

Max. working parameters	Max. working parameters							
1470	Temperature °C	Pressure bar	Pressure psi					
Water	-10 to +100	25	360					

## **Specification clauses:**

Valves manufactured in accordance with EN 5154:1991 PN25 for Series B ratings.

Bronze body.

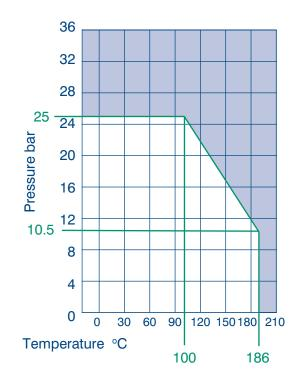
Metal disc, screwed in cap.

Operation is automatic using a swing type check.

End connections, female taper threads to EN 10226-2 (ISO 7-1).

WRAS approved for drinking water systems.

Suitable for low temperature hot water and chilled systems.



## Conex | Bänninger





























Conex Compression	conex   Bänninger   >B < Press	>B< Press Carbon	Conex I Bänninger Push-Fit	conex   Bänninger   >B < Oyster	Series 3000
Conex Bänninger Triflow Solder Ring	conex I Bänninger >B < Press Gas	conex I Bänninger >B < Press Inox	Conex I Bänninger Cuprofit	Conex I Bänninger Medical Gas	Conex   Bänninger Series 8000
Conex (Bänninger Delcop End Feed	conex (Bänninger >B< Press Solar	Conex I Banninger >B< Flex	Conex I Bänninger	Conex I Bänninger  OEM	Series 8000 M
Conex I Bänninger  Delbraze	Conex1Bänninger >B< Press XL	Conex1Bänninger >B< Push	Conex I Bänninger  Valves	Conex I Bänninger >B < ACR	



United Kingdom Conex Universal Limited

Germany IBP GmbH

Spain/France IBP Atcosa SL

Italy IBP Banninger Italia srl

Poland Sales, Marketing and Logistics IBP Instalfittings Sp z.o.o.

China IBP China

Tel: +44 (0)121 557 2831 | Fax: +44 (0)121 557 0185 | Email: salesuk@ibpgroup.com | Website: www.conexbanninger.com

The content of this publication is for general information only. It is the user's responsibility to determine suitability of any product for the purpose intended and reference should be made to our Technical Department if clarification is required. In the interests of technical development we reserve the right to change specification, design and materials without notice.

Conex Bänninger products are approved by numerous Standards Authorities and Certification Bodies. For more details on this product range, please email our technical team at: technical@ibpgroup.com. IBP trademarks are registered in numerous countries.