# FTBx-9160

# **MEMS OPTICAL SWITCH**



Provides highly accurate and repeatable fiber-to-fiber switching.

### **KEY FEATURES**

Singlemode 1 x N up to 1 x 32

Fast switching time of ≤30 ms

Lifetime expectancy of more than 1 x 109 cycles

Variety of connector options

## **COMPATIBLE PRODUCTS AND ACCESSORIES**







Variable attenuator



Multi-user interface EXF0 Multilink



ш 工

S

ш

Rackmount platform LTB-8

Rackmount platform LTB-2

FTBx-3500

#### **MEMS-BASED DESIGN**

With its MEMS-based design, EXFO's FTBx-9160 delivers durable performance in a compact package. Fast switching time and a 1-billion-cycle lifetime expectancy make it the perfect optical switch for demanding manufacturing applications. The TBx-9160 MEMS optical switch is available for singlemode fibers with a choice of 1 x 2, 1 x 4, 1 x 8, 1 x 12, 1 x 16, 1 x 24 and 1 x 32 modules.

### SUPPORTING VARIOUS APPLICATIONS

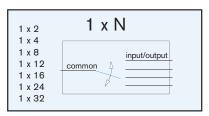
Optical switches are basic components integrated in almost every test station. The FTBx-9160 offers the specifications and features to support a wide variety of applications. Choose it to:

- Analyze transmitted signals using several types of test instruments, such as an optical spectrum analyzer and a bit-error-rate tester
- Reconfigure an R&D or manufacturing test station to allow testing of several types of devices
- Test multiple devices under test (DUTs) in parallel

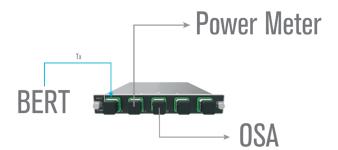
# LTB-8 PLATFORM

The LTB-8 is a highly scalable and compact platform featuring the industry's best 100G port density and hot-swap capabilities for no downtime or interruption in tests, and greatly improved efficiency.

The FTBx-9160 can be easily remote-controlled by means of the standard LAN or optimal GPIB interface using SPCI commands, IVI drivers or any other automation software.



The 1 x N configurations provide precise optical switching between one common port and N input/output ports-perfect for multiple-component or ribbon-fiber testing.







SPECIFICATIONS <sup>a</sup>								
Switch	1 x 2, 1 x 4	1 x 8	1 x 12	1 x 16	1 x 24, 1 x 32			
Insertion loss (dB) at 1310 nm b, c	0.9	1.2	1.6	1.8	2.0			
Insertion loss (dB) at 1530 nm to 1650 nm b, c	0.7	1.0	1.2	1.4	1.5			
Operating wavelength (nm)	1290 to 1650							
Repeatability (dB) <sup>d</sup>	±0.02							
Backreflection (dB) (typical)	<b>-50</b> ( <b>-55</b> )							
Crosstalk (dB) (typical)	50 (60)							
Polarization-dependent loss (dB) (typical) e	0.09 (0.06) 0.11 (0.08)				(0.08)			
Switching time (ms) °	20	30						
Fiber type	Singlemode 9/125 μm							
Input power (damage threshold) (dBm)	27							

GENERAL SPECIFICATIONS								
Switch	1 x 2, 1 x 4	1 x 8	1 x 12	1 x 16, 1 x 24	1 x 32			
Number of slots	1	2	3	4	4			
Dimensions height width depth	25 mm (1 in) 159 mm (6 ¼ in) 185 mm (7 ½ in)	50 mm (2 in) 159 mm (6 ¼ in) 185 mm (7 5/16 in)	75 mm (3 in) 159 mm (6 ¼ in) 185 mm (7 ½ in)	100 mm (4 in) 159 mm (6 ¼ in) 185 mm (7 5/16 in)	100 mm (4 in) 159 mm (6 ¼ in) 185 mm (7 5/16 in)			
Switch life	1 billion (10 <sup>9</sup> ) cycles minimum							
Temperature operating storage	0 °C to 40 °C (32 °F to 104 °F) -40 °C to 70 °C (-40 °F to 158 °F)							
Maximum relative humidity	80 % non-condensing at 40 °C							
Instrument drivers	IVI drivers and SCPI commands							
Remote control	With LTB-8 and Ethernet							
Standard accessories	User guide, certificate of compliance and calibration certificate							

a. Specifications valid at 23 °C  $\pm$  5 °C.




b. Insertion losss per module, including one connector.

c. Typical specifications.

d. Repeatability values are for 100 cycles per switch module at constant temperature with stabilized source/meter.

e. At 1550 nm.



- a. For 2 x N and multimode configurations, please refer to the FTBx-9150 ordering information.
- b. Not available for 1 x 32 switches.
- c. Available for 1 x 32 switches only.

**EXFO** headquarters T+1 418 683-0211 Toll-free +1 800 663-3936 (USA and Canada)

EXFO serves over 2000 customers in more than 100 countries. To find your local office contact details, please go to www.EXFO.com/contact.

For the most recent patent marking information, please visit www.EXFO.com/patent. EXFO is certified ISO 9001 and attests to the quality of these products. EXFO has made every effort to ensure that the information contained in this specification sheet is accurate. However, we accept no responsibility for any errors or omissions, and we reserve the right to modify design, characteristics and products at any time without obligation. Units of measurement in this document conform to SI standards and practices. In addition, all of EXFO's manufactured products are compliant with the European Union's WEEE directive. For more information, please visit www.EXFO.com/recycle. Contact EXFO for prices and availability or to obtain the phone number of your local EXFO distributor.

For the most recent version of this spec sheet, please go to www.EXFO.com/specs.

In case of discrepancy, the web version takes precedence over any printed literature.

