

PMV D3 Digital Positioner



Experience In Motion





D3 Digital Positioner

General

The PMV D3 from Flowserve is a digital valve positioner with an exceptional set of features and benefits.

It's extremely simple to use due to five configuration buttons and a large, clear graphic display.

The zero bleed pneumatic relay produces operational cost savings due to the unit's very low air consumption.

Optional plug-in modules offer limit switches (mechanical, proximity and P+F inductive), 4–20 mA feedback and alarm with output function.

Communication options include HART[®], Profibus PA and DP, Foundation Fieldbus and Wireless ISA100 (see opposite).

Advanced valve diagnostics including functionality for running scheduled or manual partial strokes (PST) is available with the optional ValveSight [™] package.

IP66/NEMA 4X

The strong, die-cast housing is treated with a powder epoxy, protecting the unit from corrosion and mechanical damage.

Additionally, the uniquely designed strut on the cover protects the graphic display.

The screw terminals for the electrical connections are located in an isolated and sealed housing to protect the electronic components should moisture enter via the conduit.

Wireless Communication

The D3 is one of the world's first positioners to employ wireless communication for modulating control and monitoring valves.

The new wireless positioner reduces the cost of extensive and expensive wiring and cabinets, while eliminating issues due to damaged/ageing wires and corroding connectors throughout the plant.

This industry-leading technology improves operational awareness by providing a highly flexible communication structure with virtually no restrictions on where the D3 positioner - and any process control / monitoring equipment with which it communicates - are sited.

Operating on the ISA100 Wireless[™] standard the D3 complies with US, Canadian and Japanese radio regulations (FCC, IC and Japan Radio Law / UL). Approval in other regions is in progress.

Combined with the Flowserve ValveSight advanced predictive plant diagnostics system, it provides information on designated devices allowing informed decisions to be made on how to operate more efficiently – wherever those devices are located.

Easy installation

Installation is simple and quick with split spindle design, a friction coupling for the feedback sensor and a wide range of mounting kits designed to fit the majority of actuators on the market. The D3 is not orientation sensitive and mounts on both rotary and linear actuators. D3 Intrinsically Safe

D3 Explosion Proof



Feedback and Remote mount



Versions/Options

D3 Intrinsically Safe

The D3 is available in an intrinsically safe version for installation in hazardous areas. It features the same easy-to-use user interface for local configuration as the standard D3. Communication via HART, Profibus PA or Foundation Fieldbus is possible. The IS version features all the benefits and options similar to the standard D3 positioner (gauge block, local graphic LCD display, and feedback option etc).

D3 Explosion Proof

The D3 digital positioner is also available in an explosion proof enclosure, featuring the same easy-touse user interface for local configuration as the standard D3. Communication via HART[®], Profibus PA and DP, Foundation Fieldbus and Wireless ISA100[™] is possible.

Additional features include gauge ports and a local graphic LCD display.

D3 Remote Mounted

The D3 with remote mount is suitable for installations in severe applications, e.g. heavy vibrations, high or low temperatures, corrosive environments or areas of difficult access.

A flat or dome style indicator can be fitted on the feedback box installed on the actuator. The maximum recommended distance between the D3 and the remote unit is 5m.

D3 270° Rotation

The D3 provides up to 270° rotation for extended travel range. All PMV D3 versions are available with this 270° option.

D3 SIL 2

For critical applications the D3 is available in versions suitable for SIL (Safety Integrity Level) 2.

Feedback + Alarm plug in module

Optional plug-in feedback modules offer limit switch function; select between mechanical or proximity SPDT switches or P+F inductive sensors.

A 4-20 mA position feedback sensor is available as well as an alarm function for deviation, limit and temperature.



Fail Freeze

This special version offers the unique feature where, upon loss of input signal, the D3 will stay in its last position, an important function for dampers or other critical applications.

Pressure sensors

Optional on-board pressure sensors on the D3 offer you the possibility to utilize the full power of Flowserve's ValveSight diagnostic software.





Local User Interface

A large graphic display and five keys make the D3 simple to operate with all information presented clearly in text form in the display (the display being visible with the cover fitted).

There are no LEDs or cryptic codes on the display – navigation is intuitive and user-friendly.

During calibration and initialization, D3 guides you through how to set actuator type and function. Having selected the proper setting, simply press OK and the D3 will auto-calibrate itself for optimal function.

- 1. Out of Service Cancels set-point and allows changes to positioner parameters.
- 2. Manual Allows for manual selection of set-point or jog of the valve.
- **3. Unprotected** The positioner is not write protected. All settings can be overwritten.
- 4. **Heading Position** Indicates the position of the displayed heading within a level.
- OK Confirms choices or changes of parameters. Acts as an "Enter" key.
- 6. Up and Down buttons To scroll menus, enter values and operate the valve in manual mode.
- 7. Esc Escapes the menu level without any unconfirmed changes.
- **8.** Func Used to select a heading or function. Press the FUNC-key to enable editing of parameters.



flowserve.com





PC Configurator

A PC configurator is available to connect your D3 with a computer. All that is required is a HART[®] modem and a D3 with HART[®] option. The PC configurator is available free of charge.

Communication

The D3 is available with HART[®], Profibus PA & DP or Foundation Fieldbus protocol for bi-directional communication, enabling remote configuration and installation from a PC or handheld communicator. Drivers are available for AMS software.

The new Wireless ISA100[™] communication for modulating and On / Off control, plus monitoring of valves, simplifies commissioning and set-up configurations by providing a flexible system which can be upgraded or modified by a computer in the control room rather than through expensive re-wiring of the plant. The communication uses safety features such as dual backbone routers to provide redundant radio paths and additionally incorporates safety features such as user configurable behavior at loss of signal or power from the plant. It is ideal for controlling and monitoring remotely located valves and for plants spread out over large areas.





ValveSight - Unique Diagnostic Capability

The PMV D3 digital positioner with optional on-board pressure sensors and ValveSight software offers a powerful tool for control valve diagnostics.

The dashboard provides you with full information on the health status of the valve and possible upcoming issues.

Open standards

As ValveSight is based on open standards for integration and inter-operability from the FDT Group, it will work with any FDT/DTM-compliant host or asset management solution.

ValveSight has also been exhaustively tested with major host providers. Designed to work over a variety of protocols it has received independent certification from the relative standards associations for each. ValveSight is currently available for HART, Profibus PA and Foundation Fieldbus communication.


Retrofittable

Using the Flowserve D3 digital positioner and the wide range of mounting brackets and hardware, the D3 with ValveSight can be retrofitted in almost any application.

Unique Graphical User Interface (GUI)

ValveSight allows users of all levels of experience to use the system – whatever the type of control valve.

The ValveSight software uses a dashboard-like interface that does not require the user to navigate alarms in order to understand the health of the device. It has been specially designed to communicate complex information simply and quickly.

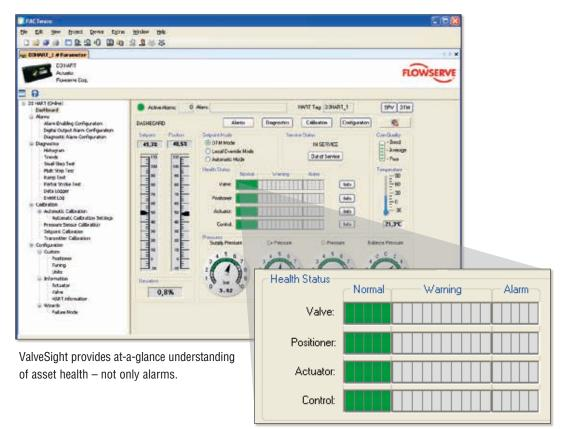


Powerful, but Easy to Use.

ValveSight was designed with operators in mind. The graphical user interface offers the following features:

- · Intuitive navigation between functions
- · Easily understandable names for views and parameters
- Online self-contained help functions and manuals to speed up the maintenance and repair process
- · A common look and feel between different types of control valves and systems

Thanks to ValveSight's color-coded health status indication, it is easy to check the four key health parameters on the main dashboard: Green = normal; Yellow = warning; Red = alarm. The yellow bar displays varying stages or degrees on which the warning and alarm reports are based.



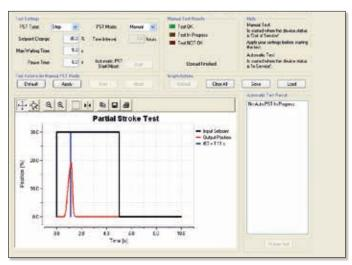


NOHIONID	Aiatem Diagnos	fice Calibration Configuration	
Inclusion Fundamental 50/72 11.44 100 100 100 100 100 100 100 100 100 100 100 100 100 100 100 100 100 100 100 100 100 100 100 100 100 100	Carbourt Made C Ditte Hode C Local Double Mode C Administe Node Haudh Status Valen Valen Valen Conse:	Events State III SERVICE Out of Evenion VIC Avers MIC MIC MIC	Can Guide Guide Poar Terminal 40 E 40
39,3%	See Press		

A glance at the dashboard gives all necessary information.



Alarms are clearly indicated.

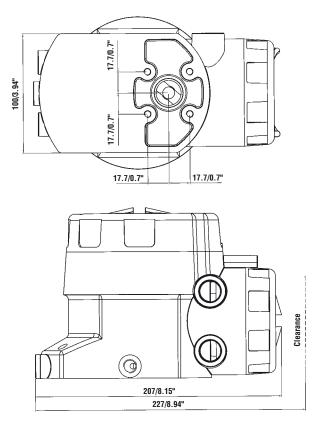


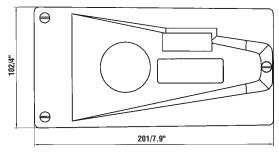
D3 and ValveSight allows "Parial Stroke Tests" to be performed and recorded.

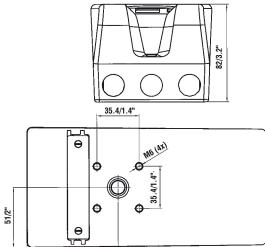
ValveSight Is Compatible with Most Hosts



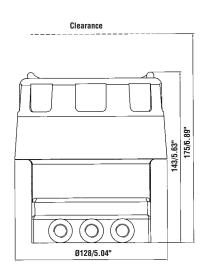
D3 Dimensional Drawings







76/3"







D3 Digital Positioner

-	
Rotation angle	Min. 30° max. 100°, optional 270°
Stroke	5–130 mm (0.2" to 5.1")
Input signal	4–20 mA
Air supply	2–7 bar (30–105 Psi) Free from oil, water and moisture, filtered to min. 30 micron
Air delivery	350 nl/min (12 scfm)
Air consumption	<0.3 nl/min (0.01 scfm)
Air connections	1/4" G or NPT
Cable entry	3 x M20 x 1.5 or 1/2" NPT
Electrical connections	Screw terminals 2.5 mm ² /AWG14
Linearity	<1%
Repeatability	<0.5%
Hysteresis	<0.4%
Dead band	0.2–10% adjustable
Display	Graphic, view area 15 x 41 mm (0.6 x 1.6")
UI	5 push buttons
Processor	16 bit, M16C / ARM
CE directives	93/68EEC, 89/336/EEC, 92/31/EEC
EMC	EN 50 081-2, EN 50 082-2
Voltage drop	8 V (400 Ohm) non-Hart, 9,4 V (470) Ohm Hart
Vibrations	<1% up to 10g at frequency 10–500 Hz $$
Enclosure	IP66/ NEMA 4X
Material	Die–cast aluminum, A2/A4 fasteners
Surface treatment	Powder epoxy
Temperature range	-40°C to +80°C (-22°F to +176°F)
Weight	D3X, 1.4 kg (3 lbs) – D3E, 3 kg (6.6 lbs)
Mounting position	Any

Optional plug-in module

Mechanical Switches	
Туре	SPDT
Size	Sub Sub miniature
Rating	100 mA/ 30 V DC/ 42 V AC
Namur Sensors	
Туре	Proximity DIN 19234 NAMUR
Load Current	$1 \text{ mA} \leq \text{I}_{L} \geq 3 \text{ mA}$
Voltage range	8V DC
Hysteresis	0,2%
Temperature Range	-20°C to +85°C (-4°F to +185°F)
Proximity Switches	
Туре	SPDT
Rating	100 mA/ 30 V DC/ 42 V AC
Operating time	0,7 ms
Breakdown voltage	200 V DC
Contact resistance	0,1Ω
Mechanical/electrical life	> 50x10 ⁶ operations
4–20 mA Transmitter	
Supply	13–28 V DC
Output	4–20 mA
Resolution	0.1%
Linearity full span	+/- 0,.5%
Output current limit	30 mA DC
Load impedance	800Ω @ 24 V DC
Alarm output	
Alarm output	Transistor Ri 1KΩ
Alarm Supply Voltage	8–28 V



D3 Series Coding Model no

Mod	el no		
D3X	Digital positioner with display and indicator, General purpose		
D3I	Digital positioner with display and indicator, Intrinsically safe ATEX		
D3E	Digital positioner with display, no indicator, Explosion proof ATEX, CSA/FM		
D3F	Digital positioner with display, Explosion proof ATEX, CSA/FM, Direct mount to FlowAct		
Conr	nections		
G	1/4" G air, 3 pcs M20 x 1,5 electrical		
N	1/4" NPT air, 1/2" NPT electrical		
М	1/4" NPT air, M20 x 1.5 electrical		
Surf	ace treatment		
U	Powder epoxy		
Ē	Stainless Steel enclosure (only for D3E & D3F)		
Fund			
S	Single acting		
Ľ	Single acting, Fail Freeze		
P	Single acting, Fail freeze remote mounted		
M	Single acting, remote mounted		
D	Double acting acting		
K	Double acting Fail Freeze function		
Q	Double acting Fail freeze remote mounted		
R	Double acting rain neeze remote mounted		
Spin			
эр ш 23	Rotary VDI/VDE 3845		
23 39	D type for linear & NAF		
39 09	Double D type and adaptor		
	er and Indicator (No indicator on D3E, D3F)		
PVA			
PVB	Black PMV, 90 deg, Arrow indicator Black, Extended travel, 270 deg Arrow indicator		
	cors/Temperature/Seals		
Z	•		
Z Y	No pressure sensors, NBR -40 to +80°C		
-	On Board pressure sensors, NBR -40 to +80°C		
•	t signal/Protocol		
4	4-20 mA		
5	HART, 4-20 mA		
P	Profibus PA		
F	Foundation Fieldbus		
	lback option		
X	No feedback option		
T*	4-20 mA transmitter only + Alarm		
	Limit switches MEC + 4-20 mA + Alarm		
S*	Limit sensors NAM + 4-20 mA + Alarm		
N*			
N* P*	Limit switches PXY + 4-20 mA + Alarm		
N* P* 4*	Limit switches PXY + 4-20 mA + Alarm Slot type Namur sensor, P+F SJ2 S1N + Alarm		
N* P* 4* 5*	Limit switches PXY + 4-20 mA + Alarm Slot type Namur sensor, P+F SJ2 S1N + Alarm Slot type Namur sensor, P+F SJ2 SN + Alarm		
N* P* 4*	Limit switches PXY + 4-20 mA + Alarm Slot type Namur sensor, P+F SJ2 S1N + Alarm		
N* P* 4* 5* 6*	Limit switches PXY + 4-20 mA + Alarm Slot type Namur sensor, P+F SJ2 S1N + Alarm Slot type Namur sensor, P+F SJ2 SN + Alarm		
N* P* 4* 5* 6*	Limit switches PXY + 4-20 mA + Alarm Slot type Namur sensor, P+F SJ2 S1N + Alarm Slot type Namur sensor, P+F SJ2 SN + Alarm Slot type Namur sensor, P+F SJ2N + Alarm		
N* P* 4* 5* 6* Acce	Limit switches PXY + 4-20 mA + Alarm Slot type Namur sensor, P+F SJ2 S1N + Alarm Slot type Namur sensor, P+F SJ2 SN + Alarm Slot type Namur sensor, P+F SJ2N + Alarm ssories		
N* P* 4* 5* 6* Acce X	Limit switches PXY + 4-20 mA + Alarm Slot type Namur sensor, P+F SJ2 S1N + Alarm Slot type Namur sensor, P+F SJ2 SN + Alarm Slot type Namur sensor, P+F SJ2N + Alarm ssories No accessories		

* Not for D3E, D3F

Contact PMV to learn about available SIL 2, Profibus DP and Wireless versions.