

High performance, cost-effective system for stringent Industrial applications









Images are for reference purposes

Redefining Flexibility, Reliability and Robustness for Industrial Applications.

The OptiVenn Series is a family of robust and flexible UV Systems with advanced technology designed to meet the stringent requirements of Pharmaceutical, Food & Beverage, Microelectronics and other Industrial Markets.

The OptiVenn breaks down the following microorganisms: *E.coli* and fecal coliform as well as trace chemicals; ozone, chlorine, total organic carbon.

The treatment chamber is constructed of 316L SS with two finish options. The control panel is constructed of 304 SS and is equipped with a Universal Controller which provides control, monitoring and operational information in a single convenient location.

The treatment chamber and control panel are extremely compact, yet offer flexibility of installation to accommodate into different skid designs or as a stand-alone UV System.

MARKETS: Aquaculture, Recreational Water, Oil & Gas, Power Generation, and General Industrial Applications

APPLICATIONS: Treatment, Ozone Reduction, Chlorine Reduction and TOC Reduction

Introducing Aquafine OptiVenn

Compact Footprint.

Optimized chamber design and multiple lamp arrays enable cost-effective installation in extremely compact spaces.

Proven, Robust Components.

UV sensors, lamps, drivers and panels have demonstrated reliability worldwide in thousands of installations

Flexible Panel Installation.

All stainless steel control panels provide maximum installation flexibility and are able to be mounted in different locations such as on the chamber or remotely to adapt to stringent space requirements.

Compact Chamber Design.

The configurable treatment chamber makes it easy to fit the UV System into small spaces and tight pipe networks. The cylinder can be rotated to allow inlet and outlet connections at 4 different angles.

User-friendly Human Machine Interface (HMI).

Intuitive interface enables at-a-glance system status checks.

Improved Lamp Technology.

Low-pressure high-output lamp (LPHO) technology provides increased process performance and extended lamp life.

Delivering Water Confidence and Comprehensive Warranty.

Aquafine UV Systems include a Lifetime Performance Guarantee and industry-leading warrantees for systems and parts.

Global Support. Local Service.

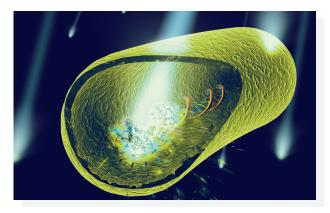
A comprehensive network of certified service providers offer fast response for spare parts and service.

Ultraviolet (UV) Technology

Ultraviolet (UV) light is a versatile, reliable approach to address numerous requirements in industrial water applications.

UV for Broad-based Treatment

- The Aquafine OptiVenn UV Water System treats the following: Escherichia coli (*E. coli*) and fecal coliform
- The Aquafine OptiVenn UV Water System breaks down trace chemicals; ozone, chlorine, total organic compound
- The OptiVenn system model 01CDS, 02CDS, 03CDS, 02CDM, 04CDM, 04CDL, 02DDM, 04DDM, 04DDL, 06DDL, 08DDL, 08EDL, 08FDL, 08GDL, 10GDL, 12GDL and 12HDL treats the following: Escherichia coli (*E. coli*) and fecal coliform
- The OptiVenn system model 04CTM, 06CTM, 08DTM, 12DTM, 08DTL, 10DTL and 12DTL break down trace chemicals; ozone, chlorine, total organic carbon.



UV light attacks the microorganisms genetic material (DNA) preventing replication and infection.

UV for TOC Reduction

- 185 nm UV at a minimum dose of 90 mJ/cm^{2*} creates powerful hydroxyl radicals that oxidize total organic carbon (TOC) molecules
- UV can be used together with Deionization (DI) and Reverse Osmosis (RO) to reduce TOC to levels below 1.0 ppb

UV for Ozone Reduction

- Residual ozone (0₂) is efficiently removed by UV at a wavelength of 254 nm
- Ozone absorbs the UV energy and quickly breaks down to dissolved oxygen (02)
- Typically 1.0 ppm of ozone can be reduced to less than 0.1 ppm with a UV dosage of 90 mJ/cm²

UV for Chlorine Reduction

- Free chlorine residuals up to 2.0 ppm can be successfully reduced by the application of UV light
- Reduces carcinogenic by-products
- Lower maintenance costs compared to carbon beds or chemical injections

Aquafine Performance Guarantee and Support

As an added incentive to keep your Aquafine equipment operating at its optimum level, Aquafine provides a Lifetime Performance Guarantee for the equipment. A Lifetime Performance Guarantee means that the UV system will achieve the targets for which it was designed and sized on the original sales order of the equipment, which considers operational parameters such as UVT of the fluid, maximum flow rate, operating pressure, fluid temperature, among others.

A Lifetime Performance Warranty will only be applicable with the use of genuine OEM replacement parts. This guarantee is valid for the life of the equipment and it is available for both new and existing equipment when applicable conditions are met.

Customer support is available from our Authorized Distributor Network and from our 24/7 Technical Service Group. For questions regarding your application needs, please contact your local Authorized Distributor or Aquafine for more information.

Aquafin C optivent

^{*}Required dose may vary depending on application. Please contact Aquafine for proper sizing.

Flexible Chamber Requires Less Space

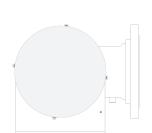
Benefits:

- An internal baffle and an anti-vibration mechanism optimize performance, support quartz sleeves and ensure reliable system performance even at high flow rates.
- The UV System can be installed with the chamber easily rotated to one of 4 different angles (12, 3, 6 and 9 o'clock position). No special customization is required.
- The flexible chamber, enabling rotation, reduces pipework, elbows, space and installation costs
- Inlet and outlet connections are always at the same angle

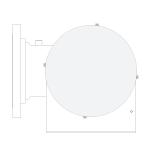


Chamber with panel mounted on the front and connections rotated to the back









Universal Control Panel Provides Installation Flexibility

Benefits:

- All UV Systems have a stainless steel control panel designed to provide maximum installation flexibility and fit within stringent space requirements.
- All control panels are compliant with the following electrical codes: cULus (Canada, USA), CE (Europe)

	Standard Co	ontrol Panel	Optional Control Panel				
Systems with 4 lamps or less Shape	Stainless Steel UL Type 1 (IP51) Includes Fan Flat Top Mount on chamber or remotely*	SMALL	Stainless Steel UL Type 4X (IP55) with fan/shroud Includes Fan Sloped Top Mount on chamber or remotely	SMALL			
Systems with 6 to 8 lamps Shape	Stainless Steel UL Type 1 (IP51) Includes fan Flat Top Mount on chamber or remotely**	MEDIUM	Stainless Steel UL Type 12 (IP54) with fan UL Type 4X (IP55) with fan / shroud UL Type 4X (IP66) with AC Sloped Top Remote mount only	LARGE UL Type 4X shown			
Systems with 10 to 12 lamps Shape	Stainless Steel UL Type 12 (IP54) with fan Sloped Top Remote mount only	LARGE	Stainless Steel UL Type 4X (IP55) with fan / shroud UL Type 4X (IP66) with AC Sloped Top Remote mount only	LARGE UL Type 4X shown			

^{*}No mounting option for 01CDS and 03CDS

^{**}Mounting options vary by model and configuration

Compact System Design to Preserve Space

Benefits:

- The panel can be mounted in different locations to optimize the use of space, especially for frame mounted designs.
- The small and medium control panels can be mounted on top of the cylinder (between the inlet and outlet connection), in front of the cylinder or remotely up to 18 feet apart from the cylinder. The location of the panel can be easily changed at any point in time. It is recommended that the large panel be mounted remotely (not on the cylinder).
- Mounting is possible based on configuration and orientation of inlet and outlet.*





User-Friendly HMI

Benefits:

- Intuitive interface enables at-a-glance check status of the system.
- Information displayed includes: individual lamp status, operational hours of the system and lamps, UV intensity and temperature condition of the chamber and control panel.
- A 4-20mA output signal is included with the UV monitoring option.
- Base model includes HOA (Remote Start and Stop) and LOA (Lamp Out Alert)



High Performance UV Lamps

Benefits:

- The LPHO lamps are approximately 3 times more efficient than medium pressure lamps, delivering most of the UV output in the germicidal absorbance curve peak. Low pressure lamps operate at a lower temperature than medium pressure lamps, which leads to less fouling and less maintenance requirements.
- The OptiVenn series lamps can restart immediately after a shut down (no cool down period required) which maximizes system uptime.



$OptiVenn^{\tt TM}\ Series$

Model:	01CDS	02CDS	03CDS	02CDM	02DDM	04CDM	04DDM	04CDL	04DDL	06DDL	08DDL	08EDL	08FDL	10GDL	12HDL
Maximum Flow Rate															
Flow rate (gpm)*							12 gp	m - 2,200	gpm						
Flow rate (m³/hr)*	2.7 m³/hr - 500 m³/hr														
Number of UV lamps	1	2	3	2	2	4	4	4	4	6	8	8	8	10	12
Electrical Requirements															
Electrical supply						110-24	40V, 50/60)Hz, L-L o	r L-N, 2W	/+GND					
Operating power (W)	63	145	165	155	155	297	297	583	583	1,153	1,438	1,438	1,438	1,723	2,008
Chamber															
Material of Construction							316L	Stainless	Steel						
Lamp Length - in (cm)		15 (38)			30	[76]					60 (152)			
Chamber diameter - in (cm)		6 (15)		8 (20)	6 (15)	8 (20)	6 (15)		8 (20)		10 (25)	12 (30)	14 (36)	16 [41]
ANSI flanges size - in (cm) Optional - Tri-clamp size - in (cm)		2 (5)		3	(8)		4 (10)					8 (20)		10 (25)	
Monitoring and Controls															
Ctandard							Ва	se Packa	ge:						
Standard			Lamp	status ind	icator, Sys	stem hour				t (LOA) an	id Remote	start/sto	p (HOA)		
Optional	UV Monitoring Package: UV intensity reading with NIST certified sensor														
Control Panel															
Standard															
Material of Construction							304 9	Stainless :	Steel						
Rating	UL Type 1 (IP51) UL Type 1 (IP54) with F														
Size (HxWxD) in (cm)	16x16x7 (41x41x18)							16x20x9 (41x51x23)			22x23x9 (56x59x23)				
Shape	Flat Top						Slope	d Top							
Cooling Mechanism	Fan Fan														
Operating Temp °F (°C)				340	-104º (1º-	40°)						34°-104	° (1°-40°)		
Optional															
Rating	UL Type 4X (IP55)						UL Type 12 (IP54) with Fan UL Type 4X (IP55) with Fan/Shroud UL Type 4X (IP66) with AC			UL Type with Far UL Ty (IP66) v	/Shroud pe 4X				
Size (HxWxD) in (cm) **	18x19x8 [46x49x21]							22x23x9 (56x59x23) 24.5x23x9 (62x59x23)			23x2 (59x5 24.5»	6x23)			
Shape	Sloped Top								.,						
Elastomers															
Standard								EPDM							
Optional	Viton														
Surface Finish															
Standard	Ra15														
Operating Conditions															
Maximum water operating temperature F(C)	40°-104° (5°-40°)														
Maximum Operating Pressure PSI (BAR)	150 (10)														
Hot Water Sanitization °F (°C)	194° (90°) with stainless steel sleeve bolts and viton elastomers only														

*Dose Level: 30 mJ/cm 2 after 9,000 hours of operation

$\mathsf{OptiVenn}^{\mathtt{TM}}\,\mathsf{Series}\, \mathord{/\!/}\, \mathsf{TOC}$

Model:	04CTM	06CTM	08DTM	08DTL	10DTL	12DTM	12DTL		
Maximum Flow Rate									
Flow rate (gpm)* 6 gpm - 36 gpm									
Flow rate (m³/hr)*	1.4 m³/hr - 8.2 m³/hr								
Number of UV Lamps	4	6	8	8	10	12	12		
Electrical Requirements									
Electrical Supply	110-240V, 50/60Hz, L-L or L-N, 2W+GND								
Operating power (W)	297	723	868	1,438	1,723	1,153	2,008		
Chamber									
Material of Construction	nstruction 316L Stainless Steel								
Lamp Length - in (cm)		30 (76) 60 (152)	30 (76)	60 (152)		
Chamber Diameter - in (cm)	6 (15	5)			8 (20)				
ANSI flanges size - in (cm) Optional - Tri-clamp size - in (cm)	2 (5)			2 (5) or	- 4 (10)				
Monitoring and Controls									
Standard	Base Package: Lamp Status Indicator, System Hours of Operation, Lamp out alert (LOA) and Remote start/stop (HOA)								
Optional	UV Monitoring Package: UV Intensity Reading with NIST Certified Sensor								
Control Panel									
Standard									
Material of Construction			3	04 Stainless Steel					
Rating		UL Type 1	(IP51)		UL	Type 12 (IP54) with	Fan		
Size (HxWxD) in (cm)	16x16x7 (41x41x18) 16x20x9 (41x51x23)				22x23x9 (56x59x23)				
Shape		Flat T	-ор			Sloped Top			
Cooling Mechanism	Fan			Fa	an				
Operating Temp °F (°C)	34°-104° (1°-40°)	34°-104° (1°-40°) 34°-104° (1°-40°)							
Optional									
Rating	UL Type 4X (IP55)	UL Type 12 (IP54) with Fan e 4X (IP55) UL Type 4X (IP55) with Fan/Shroud UL Type 4X (IP66) with AC			UL Type 4X (IP55) with Fan/Shroud UL Type 4X (IP66) with AC				
Size (HxWxD) in (cm)**	18x19x8 (46x49x21)	:	22x23x9 (56x59x23) 23x24.5x9 (59x56x23) 24.5x23x9 (62x59x23) 24.5x23x9 (62x59x23)						
Shape	Sloped Top								
Elastomers									
Standard				Viton					
Surface Finish									
Standard				Ra15					
Operating Conditions									
Maximum water operating temperature F(C)	40°-104° (5°-40°)								
Maximum Operating Pressure PSI (BAR)	150 (10)								
Hot Water Sanitization °F (°C)	on °F (°C) 194° (90°) with stainless steel sleeve bolts and viton elastomers only								

*Dose Level: >600 mJ/cm² after 9,000 hours of operation

 $[\]begin{tabular}{l} **Please consult drawings for exact specifications. \end{tabular}$

Guaranteed Performance and Support Services

All of our systems come with a lifetime performance warranty. Global customer support is available from our Authorized Distributor Network and from our 24/7 Technical Service Group.

For questions regarding your application needs, please contact your local Authorized Distributor or Aquafine for more information.





 $To \ learn \ more \ about \ the \ brands \ and \ affiliates \ of \ Trojan \ Technologies, \ please \ visit \ \underline{www.trojantechnologies.com}$

