

NMEA 2000® is the registered trademark of the National Marine Electronics Association. Böning Automationstechnologie GmbH & Co. KG is a manufacturer member of the National Marine Electronics Association.

- Capture of external data sources
- Distribution of processed data to external display and control units
- Function as configurable watch standby system
- Internal data memory for local backup of events, retrievable via visualization

AHD-DPU 9 is a universal data station for all signals and data accruing on board of a ship. For example, AHD-DPU 9 can capture and process data from external sources, measurement and performance data from engines, generators and ship alarm systems and make them available within a ship wide Böning system. Status messages, such as watch standby and alarms can also be processed. The internal memory can store up to 16,000 events.

At the same time, AHD-DPU 9 can perform mathematical and logical operations (PLC functionality).

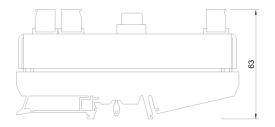
AHD-DPU 9 provides 28 I/O ports configurable e.g. for the connection of AHD-PS 15, AHD-PS 30, AHD-PS 47, and AHD-R101, as well as direct input channels.

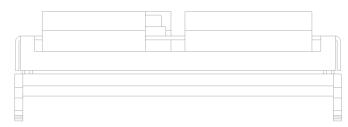
AHD-DPU 9 can visualize these data on up to 6 monitors, connected via Ethernet. Numerous interfaces (e.g. CAN, serial interface and binary inputs/outputs) ensure a problem free integration into the vessel's infrastructure. AHD-DPU 9 can fulfill the function of the Böning devices AHD-UCC, AHD-UIC and AHD 882.

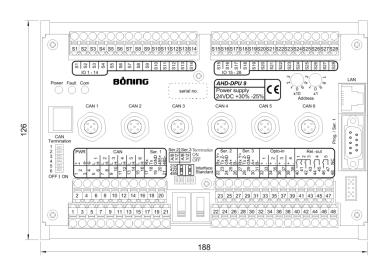
AHD-DPU 9 is certified by NMEA 2000.



Dimensions







Technical Data

Power Supply	24 V DC (+30% -25%)
Current Consumption	Ca. 170 mA (24 V DC)
Environmental Temp.	-30°C+ 70°C
Storage Temperature	-50°C+85°C
Weight	Appr. 0.7 kg
Protection Class	IP 20
Overall Dimensions (mm)	188 x 126 x 63
Approvals	DNV
	LR
	CRS
	RS
	NMEA 2000
Required distance to com-	Standard magnetic compass:
pass	0.55 m
	Steering magnetic compass:
	0.40 m

Interfaces	28 x binary connection (optocoupler, serial, static) for the connection to AHD-PS XX, AHD-R101 and as direct potential bound inputs with the same supply voltage as AHD-DPU 9
	6 x CAN (galvanically isolated, termination and address)
	1 x LAN (RJ45, 10/100 MBit)
	1 x serial (RS232/RS485, optically isolated)
	2 x serial (RS232/RS485/RS422, switchable, termination switcha- ble, optically isolated)
Inputs	4 x optocoupler (alarm acknowledgement, optional special functions)
Outputs	5 x relay output (galvanically isolated, 2 x contact 2-pin, 3 x contact 1-pin)
Item Number	15129V02