

Resistance thermometer for measuring surface temperature Type Series GA265.





Application area

- · Chemical and petrochemical industry
- · Pharmaceuticals
- · Biotechnology
- · Food industry

Features

- Resistance thermometer for measuring the surface temperature of tanks and pipes
- Flush mounted silver temperature sensor, thermally isolated
- Replaceable 6 mm measuring insert, pretensioned
- 1 x Pt 100 measuring resistor in 3-wire technology, class A
- Fast response time
- Temperature range -20... 150°C
- Mounted with weld-on or weld-in socket
- Can be supplied with connection head or M12 circular connector
- Connection head/electrical connection can be positioned as required

Options

- Explosion protection
- Classification per SIL 2
- Transmitter can be integrated

Application

The resistance thermometer for measuring surface temperature measures temperatures at tanks and pipes. The thermometer is mounted on the surface of the object with a weld-on or weld-in socket. This is a very straightforward procedure. The measuring insert is pressed against the surface being measured by a predefined spring force. The temperature sensor is thermally isolated to prevent heat dissipation. Changes in surface temperature are converted to changes in resistance which can be sensed by a transmitter and converted to a standard signal. A range of suitable transmitters are available for different applications. Many applications for this instrument are to be found.

Technical Data

Mechanical design

A replaceable measuring insert that is spring loaded with connection head and necktube.

Necktube

Necktube stainless steel mat.-no. 1.4305 (303), male thread G 1/2 B length L= 45 mm

Electrical connection

selective

- \cdot model B, cap with 2 slotted screws, mat. aluminium, IP 54
- model BUZH, high spring cover with slotted screw, mat. aluminium, IP 65
- field housing Ø 60 mm, screw cap, mat. stainless steel mat.-no. 1.4305 (303), IP 67 according to DIN EN 60529
- · circular connection with screw connection M12, IP according to DIN EN 60529

Measuring insert

 \emptyset 6 mm, stainless steel with silver tip, thermal isolation with plastic insert.

Measuring insert screwed into the connection head under spring tension. Use heat sink compound as per data sheet T6-030.

Measuring resistor

1 x Pt 100 in 3-wire technology per DIN EN 60751 class A

Temperature range

-20...150 °C

Response time / accuracy

see fig. 1, page 2

Ex-approval

TÜV 08 ATEX 554093 X ऒ I 1G Ex ia IIC T6/T5/T4

U, ≤ 30 V

P₁ ≤ 200 mW

C and L negligible small

Functional safety

per EN 61508, classification per SIL 2; without transmitter, only

Weight

- with connection head model B: 0.45 kg

- with M12 circular connector: 0.30 kg

Accessories

 Weld-on socket G 1/2 with bore hole 6.1 mm, material 1.4435 (316L), \emptyset = 30 mm suitable for welding to a tank / pipe \ge nominal width 80 mm, order code MT8200-A1

Weld-in socket G 1/2 without bore hole, bottom piece reduced to 1 mm for fast response, stainless steel mat.-no. 1.4435 (316L) suitable for welding in a tank with a Ø 30 mm bore hole, order code MT8200-A2

Integration transmitter

Suitable Pt 100 transmitters may be integrated in the connection head. The following devices are available:

- a) transmitter instead of terminal block
 b) transmitter mounted in the spring cover
 of the connection head BUZH
- The transmitter is integrated directly in a stainless steel case in the M12 circular connector.

For a selection of transmitters see the product category: "Transmitters for temperature."

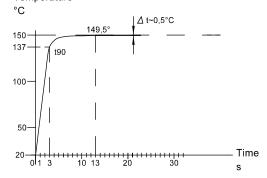
LED-on-site indication

programmable LED-on-site indication for stainless steel field housing (Ø 60 mm), see data sheet M6-031.

Response time / accuracy (Fig. 1)

Example: design with circular connector, type GA2650-A2220-T150 and weld-on socket, type MT8200-A1 using heat conduction paste

Temperature



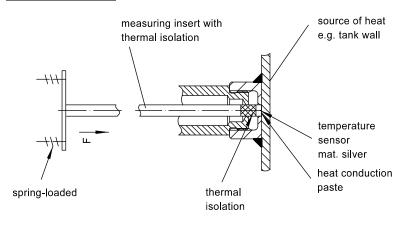
Process data:

- ambient temperature 20 °C
- measuring point not insulated
- actual surface temperature 150 °C
- measured temperature with GA2650 = 149.5 °C after 13 sec. (temperature jump from 20 °C up to 150 °C)
- response time τ 90 ~ 3 sec.

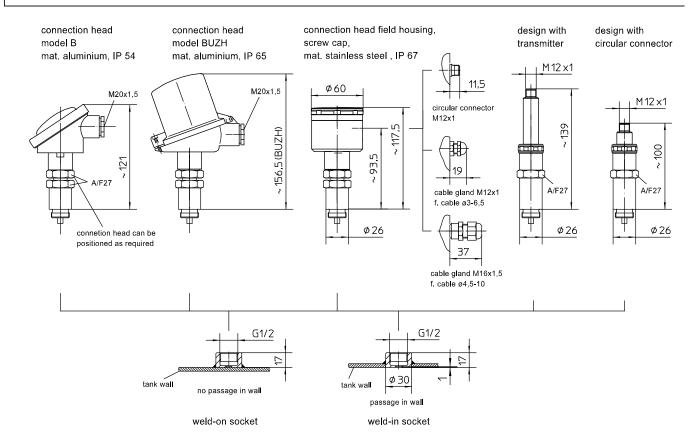
The actual fluid temperature measured is a function of the following parameters:

- heat transfer between temperature sensor and tank
- thermal conductivity of the fluid
- the flow rate
- thickness of tank wall
- ambient temperature

Function principle



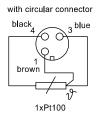
Dimensions

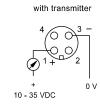


Connection diagram



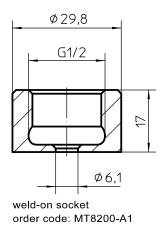


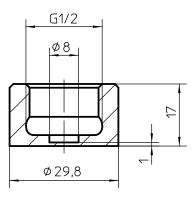




2-wire circuitry 4...20 mA

Accessories





weld-in socket order code: MT8200-A2

Order details

	· standard					()				
version	· explosion protection, type of ex-protection s. below						i				
design	flush-mounted silver temperature sensor, thermal isolation lagging tube length 45 mm, measuring insert 6 mm, pretensioned measuring resistor 1 x Pt 100 in 3-wire technology, class A						A2220				
	• model B electrical connection cable gland M20x1.5							T11]		
electrical connection	connection head	· model BUZH	nickel plated b			T15	1				
		· field housing	cable gland	polyamide black	for cable Ø 3-6.5			T47	İ		
					for cable Ø 4.5-10			T47.40			
				st. steel	for cable Ø 3-6.5			T47.21			
			with circular connector M12x1					T47.51			
	circular connector M12							T150			
dditional f	eatures (to b	be indicated in ca	se of need, onl	v)							
			· €x II 1G Ex ia IIC T6/T5/T4						S71]	
type of ex-protection			· 🐼 II 2G Ex ib IIC T6/T5/T4						S72		
			· € II 1D Ex iaD 20 T89°C						S73		
			· 🐼 II 2D Ex ibD 21 T129°C						S74		_
incl. trans- mitter	integrated in the connection head (specify separately)		· mounting on the measuring insert (instead of terminal block)							Z 1	
			· mounting in the spring cover of the connection head BUZH							Z2	
	with circular connector M12 · transmitter 420 mA in stainless steel case 1 type PA2430, see					see data	sheet T	1-082-1		Z52	
unctional s	afety per EN	61508, classifica	tion per SIL 2								W26
						+			<u> </u>		<u></u>
Order code	(example):					GA2650	A2220	T47			

accessories

weld-on socket with 6.1 mm bore hole, material no. 1.4435 (316L), ext. diam. = 30 mm	MT8200-A1			
weld-in socket without bore hole, bottom piece reduced to 1 mm for fast response, material no.				
1.4435 (316L), for passage in wall 30 mm	MT8200-A2			

¹ not with Ex-protection